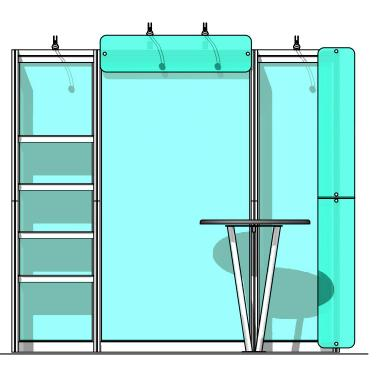


LINEAR 37



SET-UP NOTES

1. Redesign of this exhibit without approval by manufacture may result in dangerous and unsafe structures. The manufacture disclaims any responsibility for redesigned exhibits it does not approve in writing.

2. Parts and components such as panels and extrusions are manufactured to metric sizing. Where ever possible sizes have been noted in feet and inches as well as in metric. Below is the imperial to metric sizing table as reference. "Nominal" refers to approximate size.

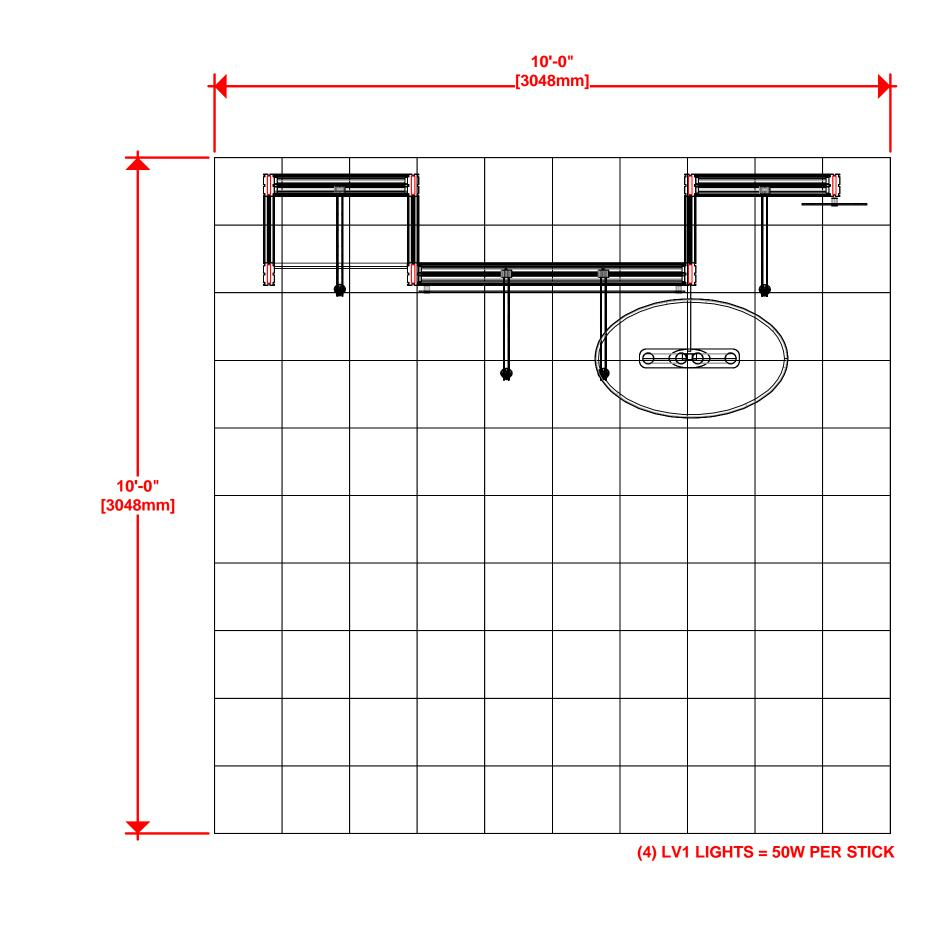
IMPERIAL TO METRIC SIZES

8' Nominal = 94 1/2" or 2400mm Actual 4' Nominal = 47 1/4" or 1200mm Actual

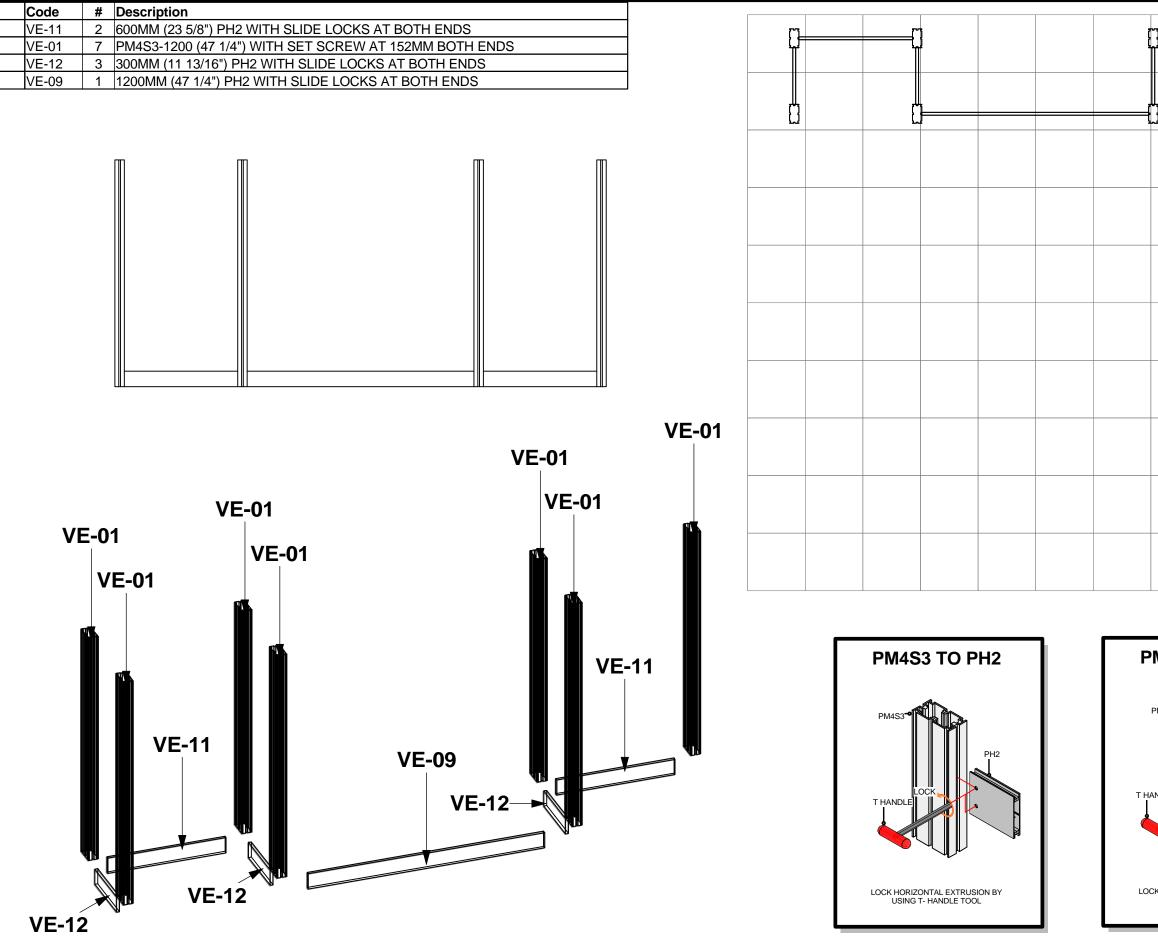
- 3' Nominal = 35 7/16" or 900mm Actual
- 2' Nominal = 23 5/8" or 600mm Actual
- 1' Nominal = 11 13/16" or 300mm Actual

LINEAR 37





1. Redesign of this exhibit without approval by manufacture may result in dangerous and unsafe structures, the manufacture disclaims any responsibility for redesigned exhibits it does not approve in writing. 2. Parts and components such as panels and extrusions are manufactured to metric sizing. Where ever possible sizes have been noted in feet and inches as well as in metric. Below is the imperial to metric sizing table as reference. "Nominal" refers to approximate size. 2400mm = (94 1/2") 2100mm = (82 5/8") 1800mm = (70 7/8") Phone Line / Fax Internet connection 1500mm = (70 7/8) 1500mm = (59") 1200mm = (47 1/4") 900mm = (35 1/2") 600mm = (23 5/8") 300mm = (11 7/8") Outlet Main Drop (point of distrution) Wire running under carpet ᡔᠧᡊ Ę PM4S3 ככ Л D PH2C PH2 рн LINEAR 37 Title: SET-UP INSTRUCTIONS EΡ



 		Ð	1 n s r 2 e V f f i i i "
]			
			24 21 18 15 12 90 60 30
			30
			-
M4S3 TO PH2			
PM4S3			

LOCK HORIZONTAL EXTRUSION BY USING T- HANDLE TOOL

