ORIGAMI SEG TRUSS INLINE B

PRODUCT CATEGORY: ORIGAMI TRUSS
PRODUCT CODE: ORIGAMI2010-B

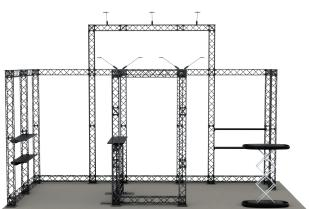





























TRUSS FLAT CONNECTOR

PRODUCT DESCRIPTION

Introducing the Origami Truss System – where innovation meets elegance. This cutting-edge 6in x 6in folding truss redefines the dynamics of display systems, offering a portable and sophisticated solution that outshines traditional truss systems in every aspect.

Key Features:

1. Portable Origami Design:

Unleash the power of portability with our Origami Truss System. Unlike conventional truss systems, this folding design ensures easy transportation and quick assembly without compromising on structural integrity.

2. Stunning Silicone Edge Graphics (SEG):

Elevate your brand presence with vibrant and flawless Silicone Edge Graphics (SEG). Choose between single or double-sided displays that can be seamlessly integrated between the truss frame or fully wrapped around, ensuring your message captivates from all angles.

3. Tailored Configurations:

Empower your brand with flexibility. Select from our library of standard configurations for a swift setup or let your creativity shine by designing a custom configuration that aligns perfectly with your unique brand identity and display requirements.

4. Comprehensive Accessories:

Illuminate your brand with a range of accessories crafted for both functionality and visual allure. Enhance your presentation with monitor mounts for interactive experiences, LED lights strategically positioned for front-lit graphics, shelving for product displays, slat walls for additional customization, and counters that invite engagement.

The Origami Truss System is more than a display solution; it's a canvas for your brand story. Whether you're an industry veteran or a newcomer, make a lasting impression with a truss system that seamlessly blends innovation, portability, and customization. Elevate your brand presence with Origami – because your brand deserves a display as unique as its story.

DISPLAY DIMENSIONS 227.75"W x 150.3"H x 118"D

GRAPHIC SIZES | See Template Guide

GRAPHIC MATERIAL

Dye Sublimated Black & White Fabric

GRAPHIC FINISHING

12mm x 3mm silicone beading is sewn around the perimeter of the fabric graphic. Silicone beading is hidden from view once installed.

DISPLAY CONSTRUCTION

Iron truss construction with durable black plastic coating



SILICONE EDGE GRAPHICS

ORIGAMI SEG TRUSS INLINE B

PRODUCT CATEGORY: ORIGAMI TRUSS PRODUCT CODE: ORIGAMI2010-B








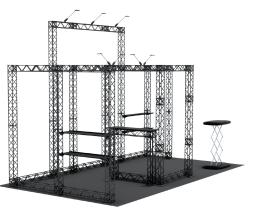








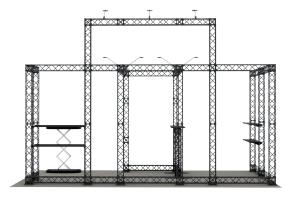












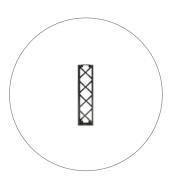










PARTS LIST



(qty 14) Truss 60cm Length TRUSS-60CM



(qty 8) Truss 90cm Length TRUSS-90CM



(qty 35) Truss 120cm Length TRUSS-120CM



(qty 32) Truss Cube Connector TRUSS-CUBE



(qty 11) Truss Flat Connector TRUSS-FLAT



(qty 50) Truss SEG Channel TRUSS-SEG-S



(qty 11) Truss Foot Small TRUSS-FT-S



(qty 1) Truss Foot Large TRUSS-FT-L



(qty 4) Truss Lightbox Connector TRUSS-LB-CON



(qty 8) Truss Slatwall TRUSS-SLAT



(qty 1) Truss Monitor Mount TRUSS-MM



(qty 1) Lightbox



(qty 1) Gopher Pop Up Counter GPOP



(qty 10) Truss LED Light w/Brackets TRUSS-LIGHT TRUSS-LAMP-BASE



(qty 1) Drill Kit (2 Drills + Bag) TRUSS-DRILL









SHIPPING DIMENSIONS

L"	W"	H"	LBS	BOX QTY
25.74	12.87	13.26	26.62	2
37.44	12.87	13.26	36.96	1
49.14	12.87	13.26	47.3	6
6.63	6.63	6.63	2.86	1
25.74	12.87	13.26	42.02	2
33.15	17.16	15.21	61.16	1
37.44	13.26	7.8	5.94	4
60.84	12.87	13.26	63.8	1
34.32	21.45	6.24	28.6	1
TOTALS			556.38	19









TEMPLATE & GRAPHIC INSTALL GUIDE



- 1. REVERSE MOUNT (SPANS BOTH FRAMES) 5. REVERSE MOUNT (BEHIND SHELVING)
- 2. REVERSE MOUNT
- 3. FRONT MOUNT (TOP HEADER)
- 4. FRONT MOUNT

- **6. REVERSE MOUNT**
- 7. FRONT MOUNT (FRONT TRUSS)
- 8. FRONT MOUNT(BACK LIGHTBOX)

FRONT MOUNT: GRAPHIC INSTALLS ON FRONT OF FRAME REVERSE MOUNT: GRAPHIC INSTALLS ON BACKSIDE OF FRAME W/GRAPHIC FACING FORWARD

NUMBERS ON THE IMAGE ABOVE INDICATE THE TEMPLATE LOCATION # ON FRAME PLEASE ADD TEMPLATE LOCATION # TO END OF FILENAME. EX: "ORIGAMI2010-B-1"

ORIGAMI SEG TRUSS INLINE B

PRODUCT CATEGORY: ORIGAMI TRUSS PRODUCT CODE: ORIGAMI2010-B

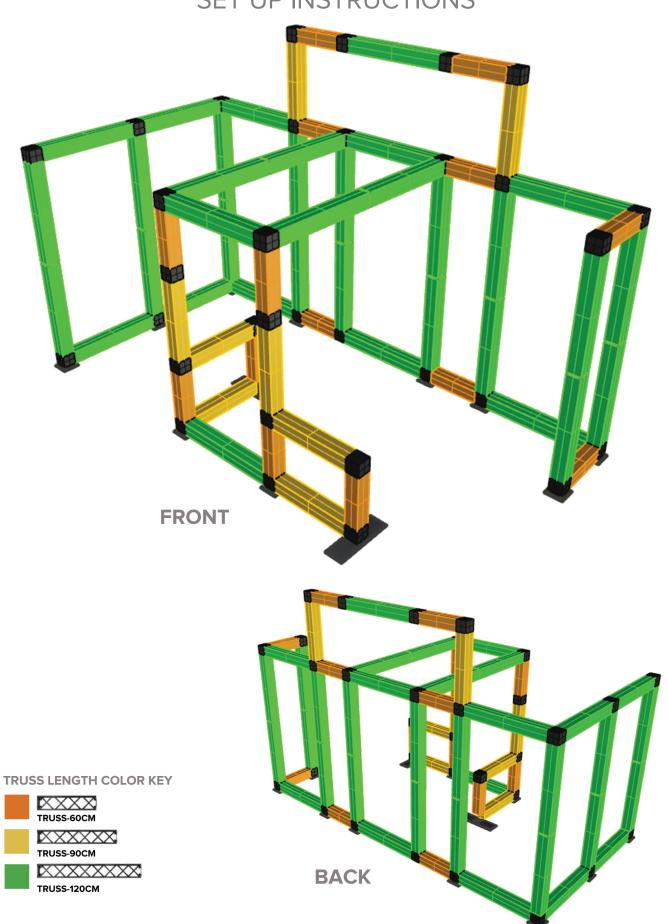








SET UP INSTRUCTIONS



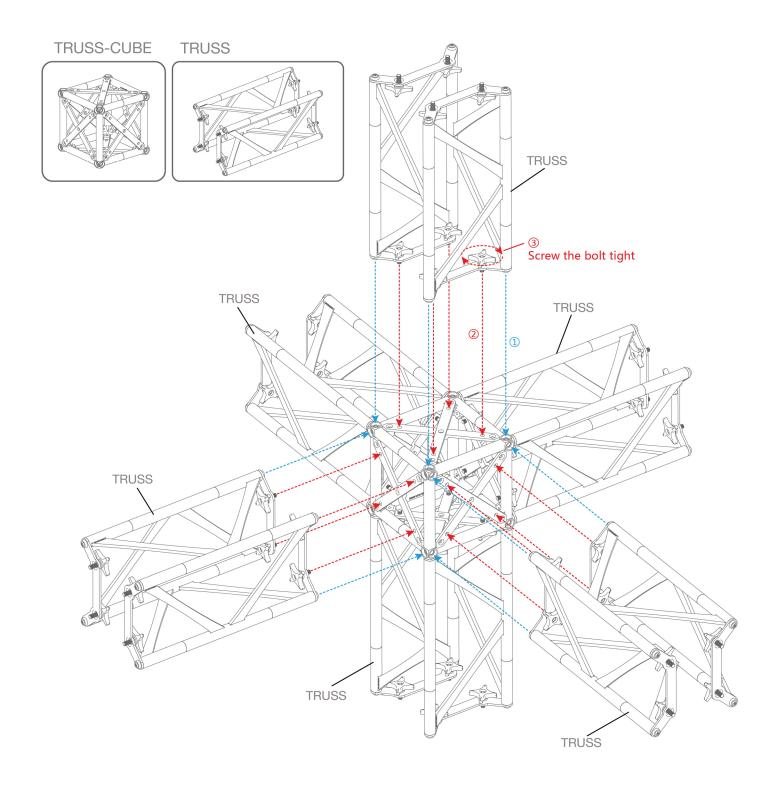








SET UP INSTRUCTIONS CUBE CONNECTOR



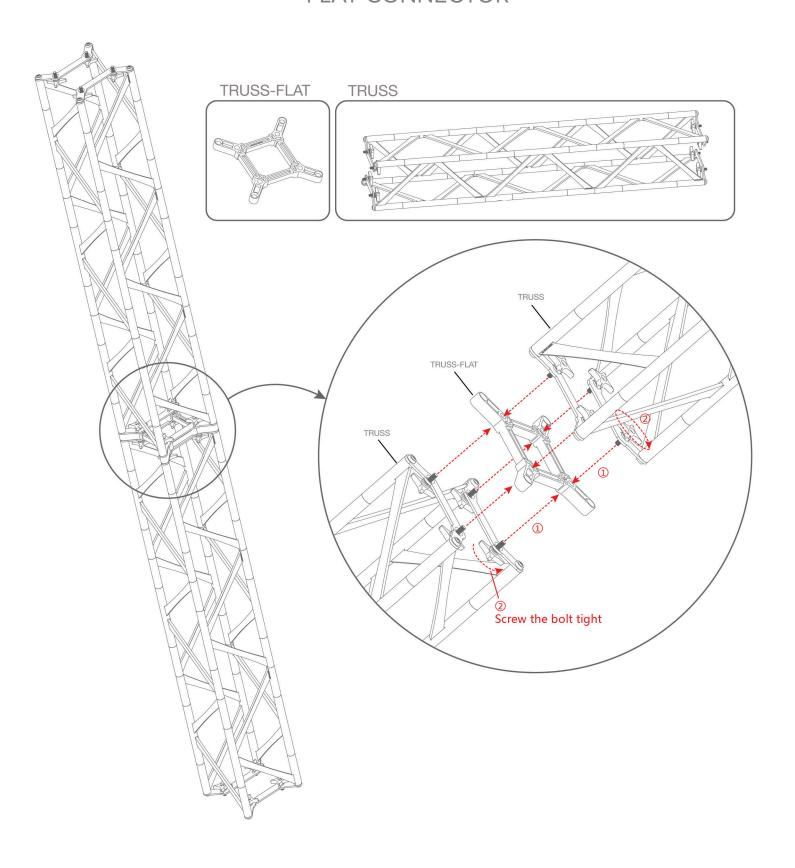








SET UP INSTRUCTIONS FLAT CONNECTOR



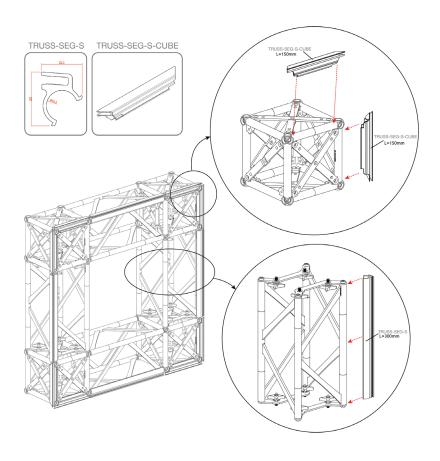


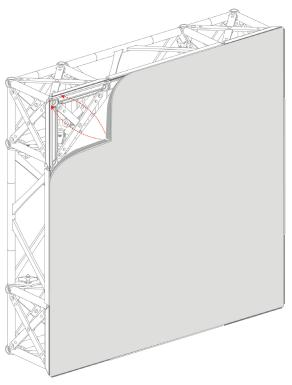






SET UP INSTRUCTIONS SEG CHANNELS













SET UP INSTRUCTIONS SLAT WALL & SHELVES

