









Use Qseg for social distancing solutions for work environments as office partitions and cubicles. Help keep safe physical distance between employees and customers with today's health and safety regulations. By strategically placing our lightweight and portable walls. Padded travel bags are included to keep your frames and graphics protected during transport and storage. With many wall sizes and connector accessories. Effortlessly creating numerous configurations that meet your needs. Connector options are either 2 way (90°) or 4 way (180°) Other graphic options are full custom printed dye sublimated graphics or TPU plastic for hygienic sneeze guards and partitions.

	, , ,	3	
	DISPLAY DIMENSIONS	118"W x 88.5"H x 88.5"D	
	GRAPHIC SIZE	41.5"W x 91"H (SEGO-100x225)	
		41.5"W x 41.5"H (SEGO-100x100)	
DADI II CAMATERIAI			

GRAPHIC MATERIAL

Dye Sub Stretch Fabric

GRAPHIC FINISHING

Silicone beading sewn onto edge of graphic

DISPLAY CONSTRUCTION

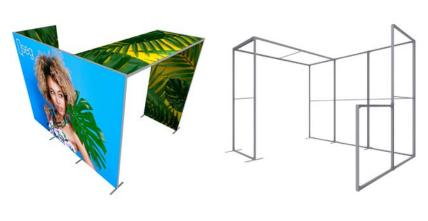
Aluminum extrusion frame with plastic components

SHIPPING WEIGHTS & DIMENSIONS		
	16 lbs (SEGO-100x225) (6 boxes) 12 lbs (SEGO-100x100) (1 boxes)	
Shipping Dimensions (each box)	47.25"W x 4"H x 10.25"D (6 boxes) 43.7"W x 6.3"H x 3.5"D (1 boxes)	

GRAPHIC TURN AROUND TIME

2 business days after proof approval (up to 2 sets)

PFC **AVAILABILITY**

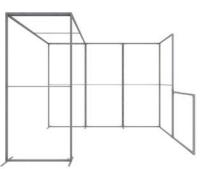






BRIDGE CONNECTION







90° CORNER CONNECTION



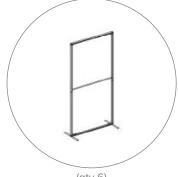
STRAIGHT CONNECTION



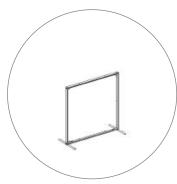




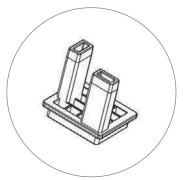




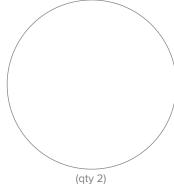





(qty 1) QSEG-100x100



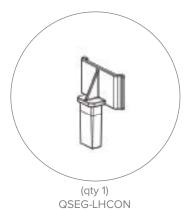
(qty 1) (pair) QSEG-LCON



(qty 2) QSEG-SCON



(qty 4) QSEG-BC



(qty 2) QSEG-TPF

QSEG TRADESHOW A

QSEG MODULAR SEG DISPLAY
PRODUCT CODE: QSEG-TRADESHOW-A



SET UP INSTRUCTIONS SINGLE FRAME ASSEMBLY



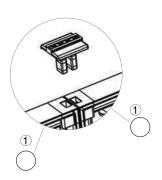




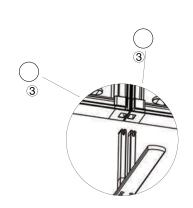


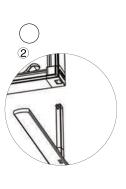
SET UP INSTRUCTIONS

3 FRAME CONNECTION (QSEG 9.8 X 7.4FT)





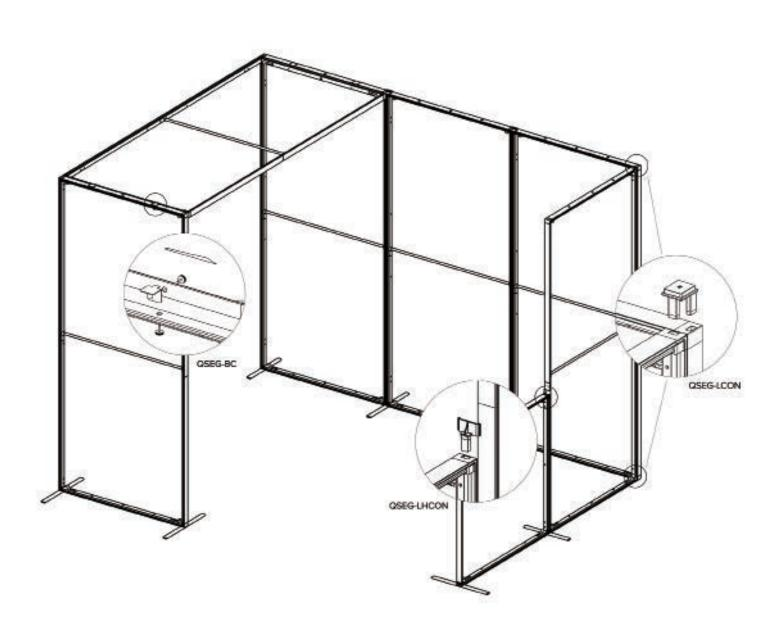








SET UP INSTRUCTIONS TRADESHOW BOOTH ASSEMBLY



QSEG TRADESHOW A

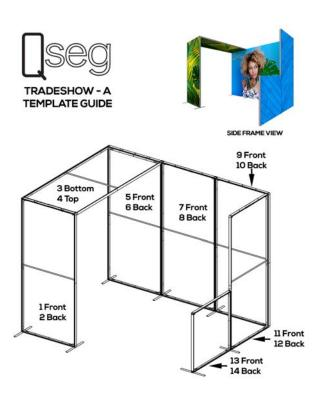
QSEG MODULAR SEG DISPLAY
PRODUCT CODE: QSEG-TRADESHOW-A



TEMPLATE







NUMBERS ON THE IMAGE ABOVE INDICATE THE TEMPLATE LOCATION # ON FRAME PLEASE ADD TEMPLATE LOCATION # TO END OF FILENAME. EX: "OSEG-TRADESHOW-A-1"