
EZ TUBE CONNECT 20FT KIT C PRODUCT CATEGORY: EZ FABRIC DISPLAYS

PRODUCT CODE: EZCNCT-20KIT-C-5X5X5>







PRODUCT DESCRIPTION

Modular has officially met tube frames! EZ Tube Connect modular tube display system lets you configure multiple shapes, sizes and frames. EZ Tube Connect lets you choose from straight, round or slant top shapes, 90" or 96" frame heights, and 2ft, 3ft, 4ft, 5ft, 8ft and 10ft frame widths. Each EZ Tube Connect frame easily connects, using aluminum tubing with push button snaps to lock and to attach to feet. Feet have two mounting points to connect frames side-by-side. Customize single- or double-sided stretch fabric graphics that pulls over frames and zips closed underneath. Medium Hard Case included. (Medium Hardcase Graphic optional)

DISPLAY DIMENSIONS	240"W x 90"H x 18.75"D
GRAPHIC SIZE STRAIGHT	60.75"W x 88.5"H
GRAPHIC SIZE CURVED	60.75"W x 89.5"H
GRAPHIC SIZE MHC	62.375"W x 32.25"H
GRAPHIC MATERIAL	
Stretch Fabric	
GRAPHIC FINISHING	
Sewn on left, right and top with zipper on the bottom	
DISPLAY CONSTRUCTION	
34mm Aluminum Tubing	
SHIPPING WEIGHTS & DIMENSIONS	
Shipping Weight	53 lbs (frames & graphics - each case) 2 cases total
Shipping Dimensions	22"W x 39"H x 17"D (each case)
LARGE QUANTITY FREIGHT	
Freight Shipping	8 boxes per 48"L x 40"W x 43"H skid
Freight Weight	424 lbs (frames & graphics - 4 sets)
GRAPHIC TURN AROUND TIME	
2 business days after proof approval (up to 2 kits)	
AV/AU ADILITY Desifie Eulfillment Center	

AVAILABILITY Pacific Fulfillment Center



Connecting Clip







Includes qty 1 Medium Hard Case Case Inside Dimensions: 20.5"W x 32.5"H x 12"D




Single foot connection

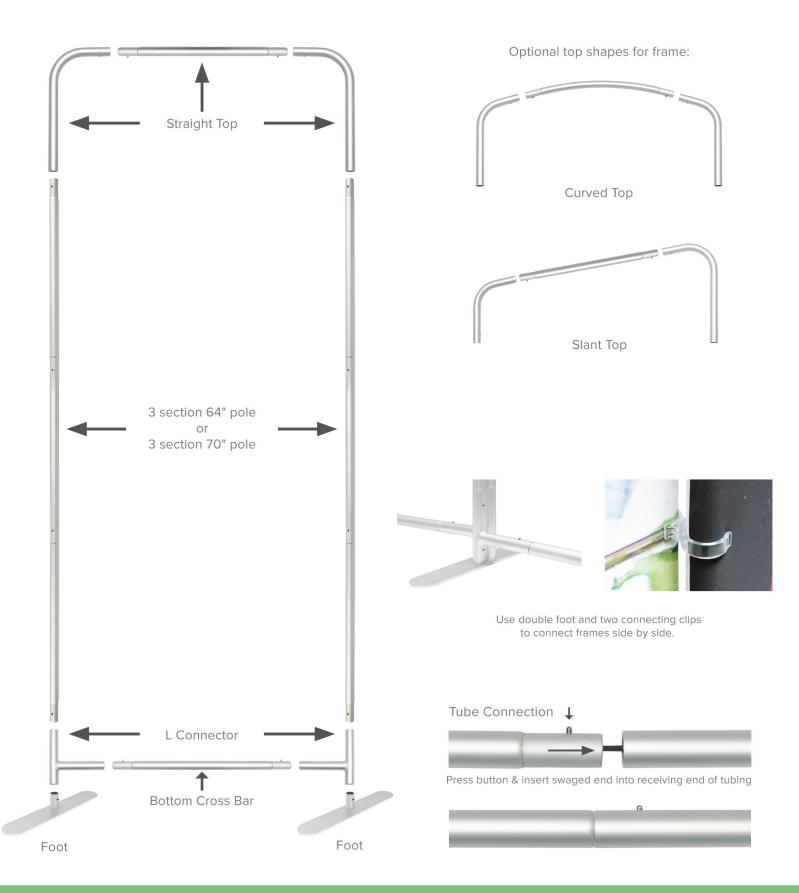
Double foot connection

Foot Dims 3 1'/8" x 18 3/4"

PARTS LIST



SETUP INSTRUCTIONS



TEMPLATE

