EZ TUBE CONNECT 20FT KIT D (5'X5'X5'X5')

PRODUCT CATEGORY: EZ FABRIC DISPLAYS PRODUCT CODE: EZCNCT-20KIT-D-5X5X5X5







Single foot connection

Double foot connection

Foot Dims 3 1'/8" x 18 3/4" PRODUCT DESCRIPTION

Modular has officially met tube frames! EZ Tube Connect modular tube display system lets you configure multiple shapes, sizes and frames. EZ Tube Connect lets you choose from straight, round or slant top shapes, 90" or 96" frame heights, and 2ft, 3ft, 4ft, 5ft, 8ft and 10ft frame widths. Each EZ Tube Connect frame easily connects, using aluminum tubing with push button snaps to lock and to attach to feet. Feet have two mounting points to connect frames side-by-side. Customize single- or double-sided stretch fabric graphics that pulls over frames and zips closed underneath. Medium Hard Case included. (Medium Hardcase Graphic optional)

DISPLAY DIMENSIONS 240"W × 90"H × 18.75"D GRAPHIC SIZE 5FT 60.75"W × 89.5"H
GRAPHIC SIZE 5FT 60.75"W x 89.5"H
GRAPHIC SIZE MHC 62.375"W x 32.25"H
GRAPHIC MATERIAL
Stretch Fabric
GRAPHIC FINISHING
Sewn on left, right and top with zipper on the bottom
DISPLAY CONSTRUCTION
34mm Aluminum Tubing
SHIPPING WEIGHTS & DIMENSIONS
Shipping Weight 53 lbs (frames & graphics - each case) 2 cases total
Shipping Dimensions 22"W x 39"H x 17"D (each case)
LARGE QUANTITY FREIGHT
Freight Shipping 8 boxes per 48"L x 40"W x 43"H skid
Freight Weight 424 lbs (frames & graphics - 4 sets)
GRAPHIC TURN AROUND TIME
2 business days after proof approval (up to 2 kits)
AVAILABILITY Pacific Fulfillment Center



Connecting Clip

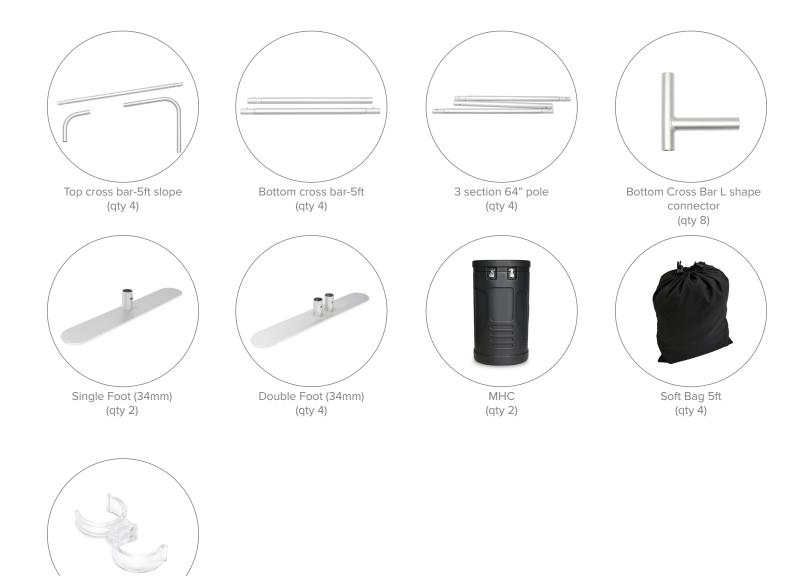






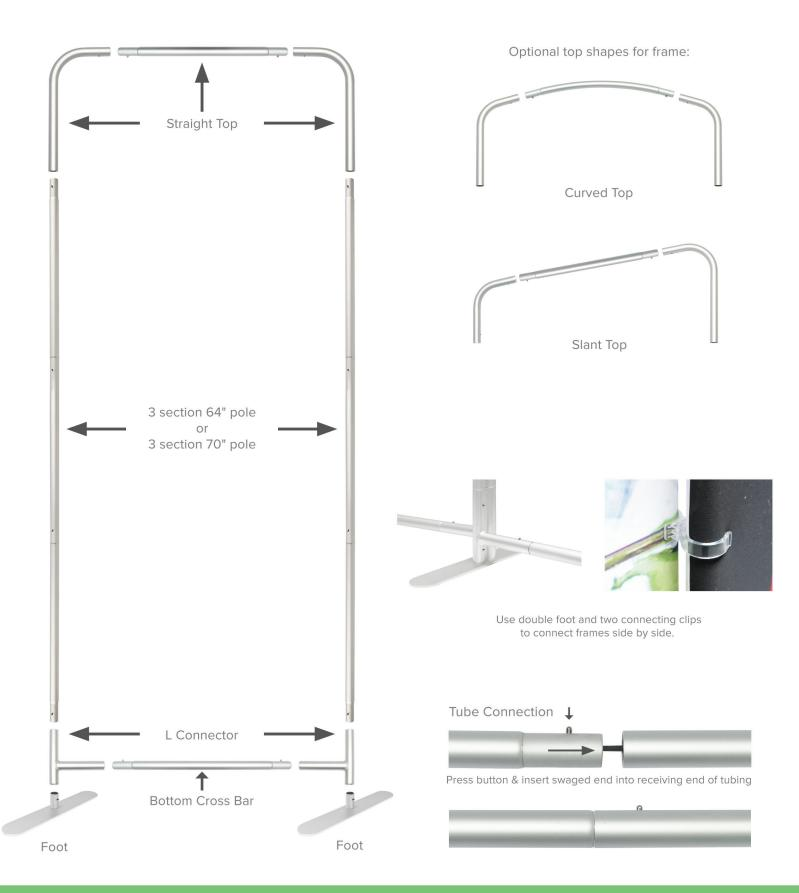
Includes qty 1 Medium Hard Case Case Inside Dimensions: 20.5"W x 32.5"H x 12"D

PARTS LIST




Connecting Clip (qty 6)

SETUP INSTRUCTIONS



TEMPLATE

FRONT



BACK

