

Modco Modular Display 15 is a three-dimensional 20' x 10' pre-designed configuration featuring two separate 10' x 10' exhibit rooms. Stylish and lively, these rooms are built using tool-free perforated modular aluminum frames. Multiple size frames connect using toolless pin connectors for a quick and easy build. Each rooms features a door w/ lockset and key. Perforations are completely covered for a flawless finish.

DISPLAY DIMENSIONS 234"W x 95.25"H x 95.25"D

	PANEL	SIZE	QTY
	S	118.375"W x 96.25"H	10
GRAPHIC SIZES	Т	79.25"W x 96.25"H	4
	0	35.25"W x 94.375"H	4
		TOTAL PRINTS	18

GRAPHIC MATERIAL

Stretch Fabric w/ Integrated Block Out

GRAPHIC FINISHING

Silicone beading is sewn around the perimeter of the fabric graphic. Silicone beading is hidden from view once installed.

DISPLAY CONSTRUCTION

Aluminum frame and components

SHIPPING WEIGHTS & DIMENSIONS (FREIGHT ONLY)

Shipping Weight 1167lbs (frame & graphics in crate)

Shipping Dimensions 104"L x 44"W x 54"H (in crate)

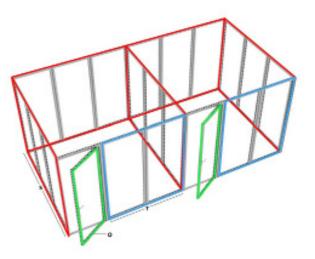
GRAPHIC TURN AROUND TIME

5 business days after proof approval



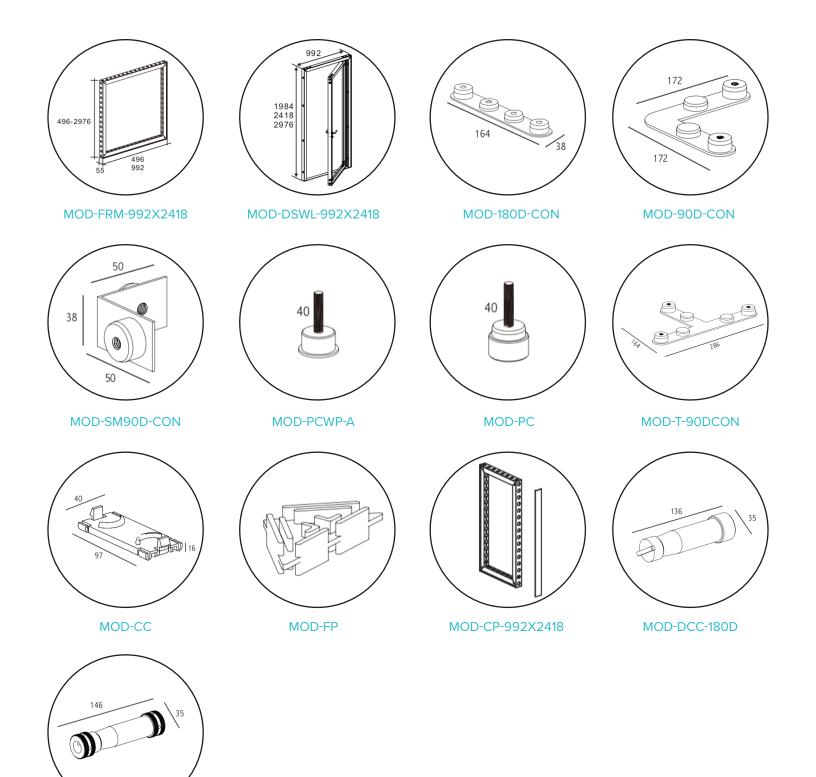
QTY	PART NO.	DESCRIPTION	
19	MOD-FRM-992x2418	Straight Frame, Corner Screw Connect 992mm x 2418mm	
84	MOD-PC	Pin Connector	
8	MOD-90D-CON	90°Connector	
8	MOD-SM90D-CON	90°Connector	
26	MOD-CLA-CON	Clamp Connector	
28	MOD-180D-CON	180 Degree Connector	
2	MOD-DSWL-992x2418	Door Set w/ Lock 992mm x 2418mm	
4	MOD-PCWP-A	Pin Connector for Door Jamb	
2	MOD-T-90DCON	T Shape 3 Way 90 Degree Connector Used per Set of 2pcs	
6	MOD-DCC-180D	Door Clamp Connector, 180 Degrees (Connect to Wall Frame)	
4	MOD-CP-992x2418	Cover Profile for Frame 992x2418. Flat Model. Anodized	
12	MOD-CC	Clip Connector Cover Connects Cover Profile	
84	MOD-FP	Modco Frame Protector	







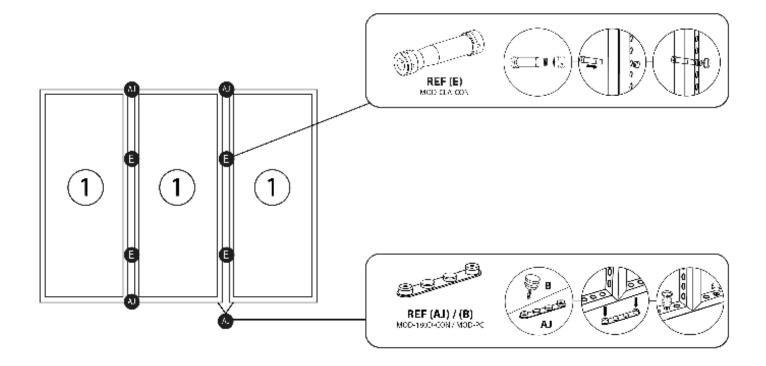
PARTS REFERENCE

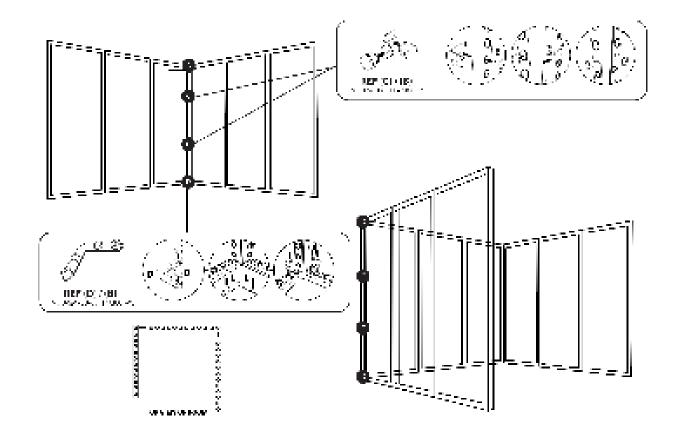


MOD-CLA-CON



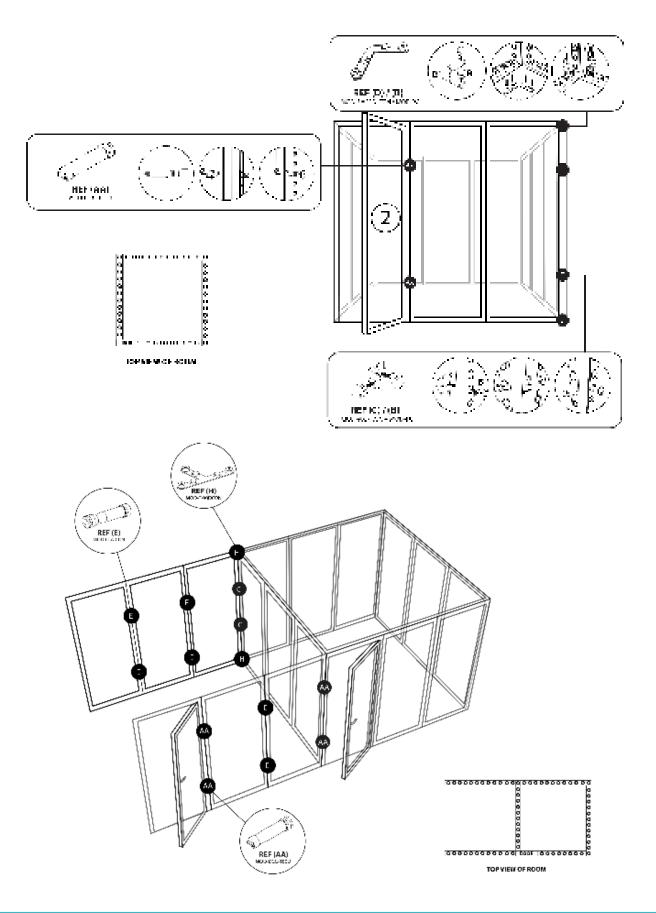
INSTRUCTIONS







INSTRUCTIONS





INSTRUCTIONS

