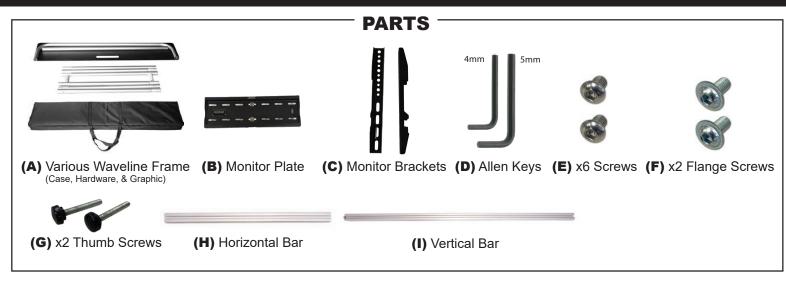
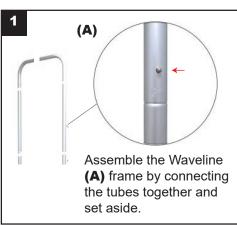


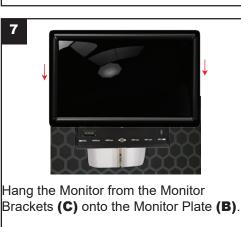
## WAVELINE® T-Mount | Set-Up Instructions

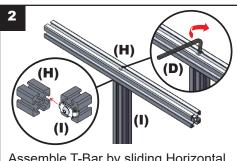


## **ASSEMBLY**-

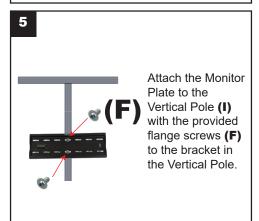


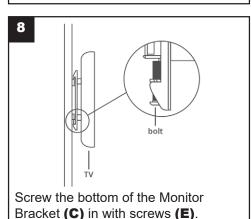


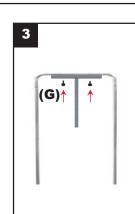




Assemble T-Bar by sliding Horizontal bar (H) into butterfly piece on the end of the Vertical bar (1). Center and tighten with 5mm Allen Key (D).







Attach the T-Bar to Waveline frame. (ensure it is facing front) Align the holes of the T-Bar to the underside of the top pole of the Waveline frame and screw in simultaneously from the bottom using 2 thumb screws (G).

