Café Barrier

CB-K-1500 CB-EXT-K-1500

The Cafe Barrier is an indoor/outdoor modular display system that includes heavy-duty stainless steel posts, base and 59" rails. This display system is a stylish way to define areas or direct traffic flow inside or outside restaurants, bars, retail establishments, airports, museums, casinos or at tradeshows. Unit kit, extension kit and individual components available.





use as outdoor café barriers



use for crowd control



use to guide traffic

We are continually improving and modifying our product range and reserve the right to vary the specifications without prior notice. All dimensions and weights quoted are approximate and we accept no responsibility for variance. E&OE. See Graphic Templates for graphic bleed specifications.

features and benefits:

- NEW
- indoor/outdoor modular display system
- stylish way to define areas or direct traffic flow
- Easy to position, erect and remove

- Unit kit, extension kit and individual components available
- One year limited hardware warranty against manufacturer defects
- One year graphic limited warranty

dimensions:

Hardware Graphic Assembled unit: Total visual area: 75 39"w x 37 6"h x 14 5"d 53 25"w x 30 5"h 1915mm(w) x 955mm(h) x 368mm(d) 1350mm(w) x 775mm(h) Base plate: 14.5 "dia. x 1.59 "h Pole pocket on top and bottom 368mm(dia.) x 40mm(h) Refer to related graphic template for Upright: 36" | / 914mm(|) more information Cross pole: 59" | / 1500mm(l) Visit: www.exhibitors-handbook.com/ Weight (includes graphic): graphic-templates 40 lbs / 18.14 kgs

Shipping

Shipping dimensions - ships 1 box per piece: Uprights: 37"| x 4.5" w x 4.5"h

940mm (l) x 114mm (w) x 114 (h)

Cross Poles: 59.5" | x 1.75" w x 1.75" h 44mm (l) x 44mm (w) x 1511mm (h)

Base: 14.5" | x 14.5" w x 2" h 368mm (l) x 368mm (w) x 51mm (h)

Approximate total shipping weight: 44 lbs / 19.96 kgs

Approximate shipping weight - individual

components: Upright: 3 lbs

Upright: 3 lbs / 1.36 kgs Cross Pole: 2 lbs / .91 kgs Base: 16 lbs / 7.28 kgs

additional information:

Graphic material:

outdoor scrim or standard indoor vinyl

Not recommended for use in strong wind

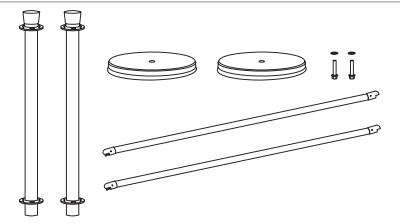
CODES:


Café Barrier: CB-K-1500 Extension Kit: CB-EXT-K-1500

Base: CB-BASE Upright: CB-UPRIGHT Cross Bar: CB-BAR-1500

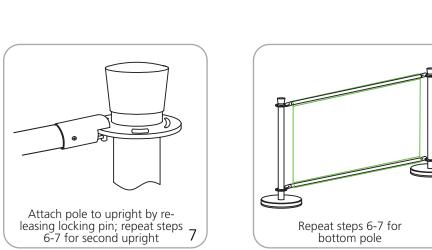
Pieces required for assembly

 $\begin{array}{c} \text{Insert upright onto base / bolt} \\ \text{and twist until tightened} \end{array} 3$





8



Set-up

