Model IR-800

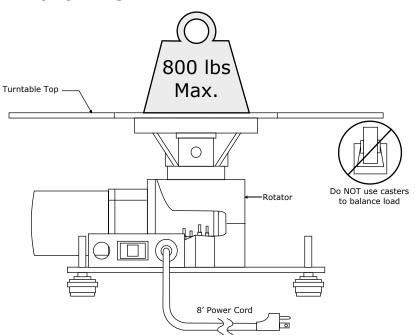
Installation and Maintenance Instructions

Questions? Call 800-657-2650 for help

For ALL installations:

- Display or sign load MUST be balanced.
- Do NOT use stabilizer casters or wheels.
- Do NOT exceed rated capacity of unit.

Display or Sign mounted on TOP of Rotator:



- Maximum compressive weight = 800 lbs.
- Maximum recommended display size = 7' x 7'
- Rotator must be placed on a flat and level surface.
- Larger diameter turntable top may be attached to rotator turntable.
- Weight MUST be balanced (add a counter weight if needed).
- Do NOT use caster wheels to support turntable.

WARNING! Do NOT hang weight from unit.

Hanging Weight will cause unit to come apart and fall.

Maintenance:

No regular maintenance is required for this unit.



Model IR-800

Electrical Connections

Questions? Call 800-657-2650 for help



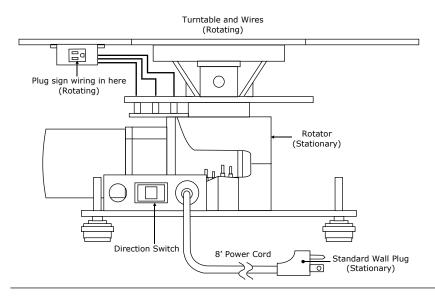


Disconnect power before servicing or installing. Do not touch any electrical components while unit is connected to power source.



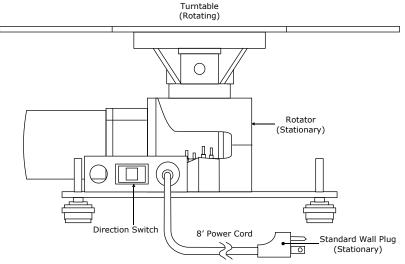
Keep hands clear while operating. Read installation and maintenance instructions prior to operation.

Unit with rotating wires:



- WARNING! Electrical components are live when unit is plugged in.
- Do NOT exceed rated capacity of unit (see label on unit).
- Plug sign wiring into outlet on turntable.
- Plug unit into wall.
- Press direction switch to start unit.
- Motor power draw = 0.46 A (25 watts)

Unit without rotating wires:



- No rotating electrical wires are available.
- Plug unit into wall.
- Press direction switch to start unit.
- Motor power draw = 0.46 A (25 watts)



Phone: 800-657-2650 Email: info@dynapacrotating.com www.dynapacrotating.com