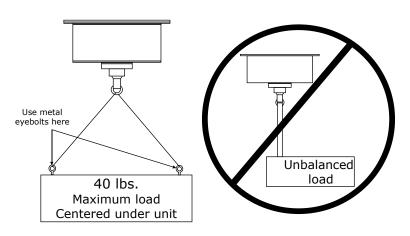
Model M-40 Hang Installation and Maintenance Instructions

Questions? Call 800-657-2650 for help

For ALL installations:

- Display or sign load MUST be balanced.
- Do NOT exceed rated capacity of unit.

Display or Sign hanging from Rotator:



- Max hanging weight = 40 lbs
- Eyebolts can be added for rigging.
- Hanging load MUST be balanced and centered under unit.
- Use wire rope to allow hanging sign to self-balance.
- Do NOT allow bare wire rope to rub on hook.
- Wire rope should be protected by an eyebolt to prevent fraying or failure.

Maintenance:

No regular maintenance is required for this unit.



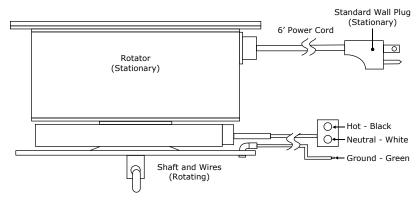
Model M-40 Hang

Electrical Connections

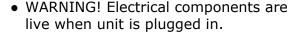
Questions? Call 800-657-2650 for help



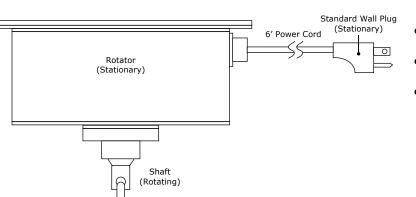
Unit with rotating wires:



Unit without rotating wires:



- Do NOT exceed rated electrical capacity of unit. (See label on unit.)
- Attach display wires to rotating turntable wires.
- Plug unit into wall to begin rotating.
- Motor power draw =.002 A (3 watts)
- No power switch on unit.



- No rotating electrical wires are available.
- Plug unit into wall to begin rotating.
- Motor power draw =0.02 A (3 watts)
- No power switch on unit.

