## Embrace - "L" & "U" Link

Embrace™ Fabric Backwalls can be connected together easily with a simple clamp system to create backwall displays. Embrace displays feature seamless, clean, crisp lines due to the push-fit fabric graphics that hug the collapsible frame. Embrace Kits include your choice of either single or double-sided graphics and also the choice of front or full fitted graphics with end caps.



### features and benefits:

- Lighter weight anodized silver frame
- Choice of single or double-sided graphics with front or full fitted with endcaps
- Simple assembly

- Perimeter channel bars connect to frame and hold push-fit fabric graphics
- Additional stacking and linking options now available
- Lifetime hardware warranty against manufacturer defects.
- Rolling carry bags included.

#### dimensions:

#### Hardware:

### Assembled Dimensions:

#### U01:

158"w x 89.4"h x 51.95"d 4013mm(w) x 2271mm(h) x 1320mm(d)

#### L01:

137.85" w x 89.4" h x 51.95" d 3501mm(w) x 2271mm(h) x 1320mm(d)

### L02:

137.85"w x 89.4"h x 51.95"d 3501mm(w) x 2271mm(h) x 1320mm(d)

### Graphics:

Refer to related graphic template for more information.

Visit exhibitors-handbook.com/graphic-templates

### additional information:

- \* Lights not included.
- \* Do not attempt to connect frames lying on the floor. Frames must always be upright when assembling.

### Shipping:

### Hardware Only: EMB-U01:

Box 1: 38"l x 15"h x 9"d / 44lbs 965mm(l) x 381mm(h) x 229mm(d) / 20kg

Box 2: 35"l x 15"h x 9"h / 30lbs 889mm(l) x 381mm(h) x 229mm(d) / 14kg

Box 3: 35"l x 15"h x 9"d / 30lbs 889mm(l) x 381mm(h) x 229mm(d) / 14kg

#### EMB-L01:

Box 1: 38"l x 15"h x 9"d / 43lbs 965mm(l) x 381mm(h) x 229mm(d) / 20kg

Box 2: 35"l x 15"h x 9"d / 31lbs 889mm(l) x 381mm(h) x 229mm(d) / 14kg

### EMB-L02:

Box 1: 38"l x 15"h x 9"d / 43lbs 965mm(l) x 381mm(h) x 229mm(d) / 20kg

Box 2: 35"l x 15"h x 9"d / 31lbs

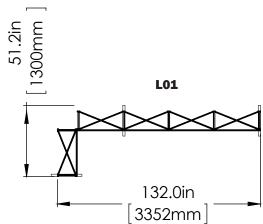
889mm(l) x 381mm(h) x 229mm(d) / 14kg

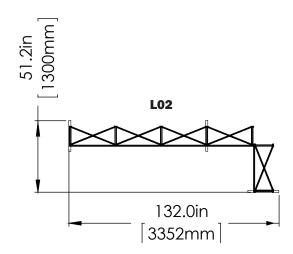
We are continually improving and modifying our product range and reserve the right to vary the specifications without prior notice. All dimensions and weights quoted are approximate and we accept no responsibility for variance. E&OE. See Graphic Templates for graphic bleed specifications.

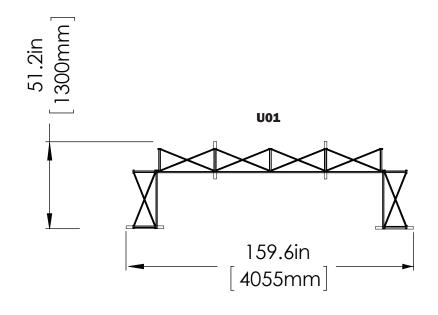
## Embrace "L" & "U" Dimensions

Each kit fits in a 20ft booth space. All kits include necessary feet.









## **Embrace - Included In Your Kit**

### **L & U Instructions**

### L01

### <u>QTY</u>

- 4 Channel Bars (EMB-CB-1)
- 8 Channel Bars (EMB-CB-3)
- 4 Channel Bars (EMB-CB-4)
- 3 Embrace Foot (EMB-FOOT)
- 2 Corner Connector (EMB-LL-CONNECTOR)

### **U01**

### **QTY**

- 8 Channel Bars (EMB-CB-1)
- 12 Channel Bars (EMB-CB-3)
- 4 Channel Bars (EMB-CB-4)
- 4 Embrace Foot (EMB-FOOT)
- 4 Corner Connector (EMB-LL-CONNECTOR)

### L02

### OTY

- 4 Channel Bars (EMB-CB-1)
- 8 Channel Bars (EMB-CB-3)
- 4 Channel Bars (EMB-CB-4)
- 3 Embrace Foot (EMB-FOOT)
- 2 Corner Connector (EMB-LL-CONNECTOR)

\* Quantity required shown. Assembled units may leave additional unused hardware.

## **Embrace Graphic Options**

L & U Instructions

Embrace Frame Suffix Definitions				
Suffixes in Code	-SS	-DS	-FG	-FGE
Definition	Single Sided	Double Sided	Front Graphic	Graphic with Endcaps



















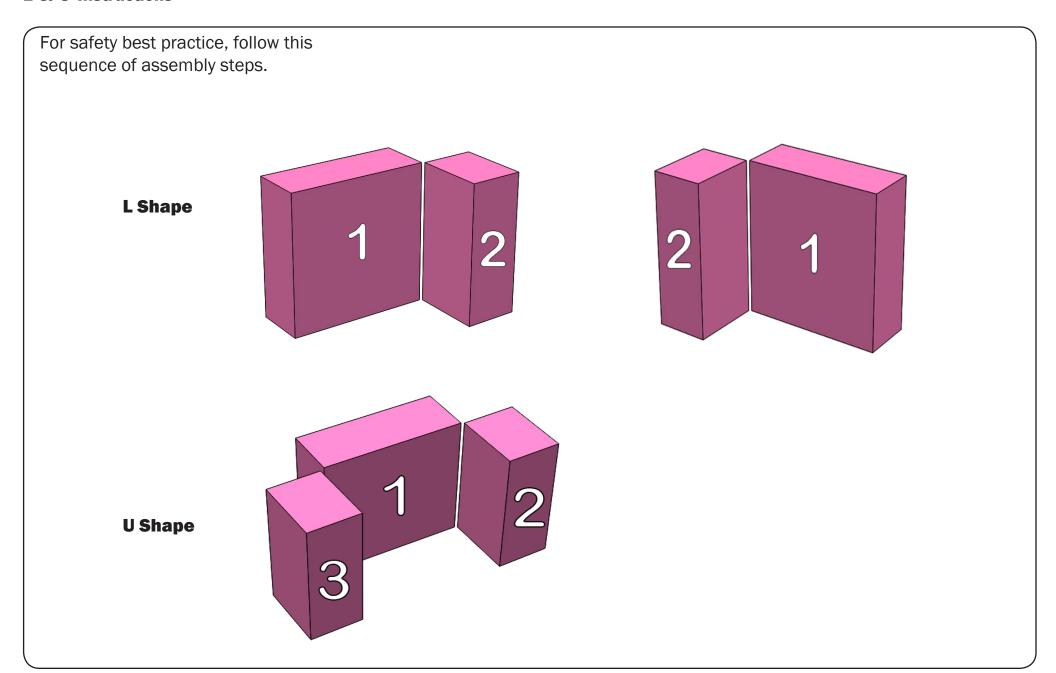






# **Embrace - Build Sequence**

L & U Instructions



## **Embrace**

### L & U Instructions

