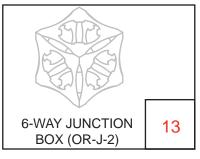
Orbital Express Piece Count: Mars, 10' x 10' Kit Size

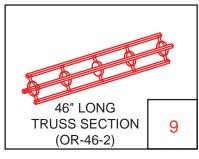


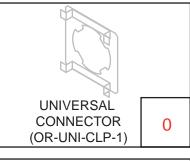


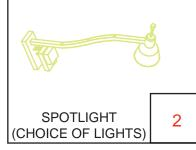
Thank you for your purchase of Orbital Expo Truss Extreme. These instructions show how erect the kit you purchased.

The color coded section will help identify the location of each part.

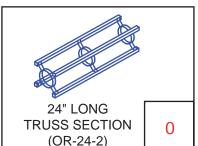


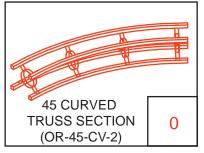


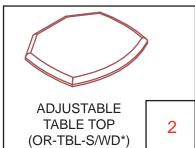


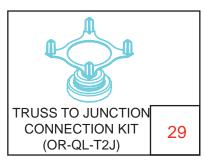


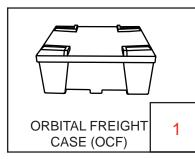


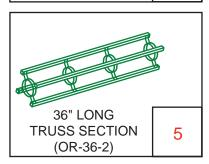


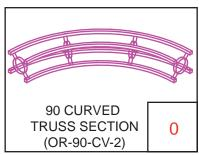


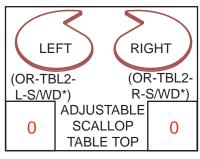


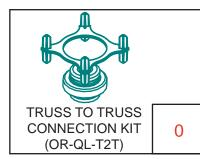


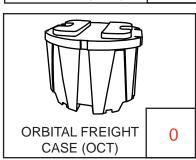








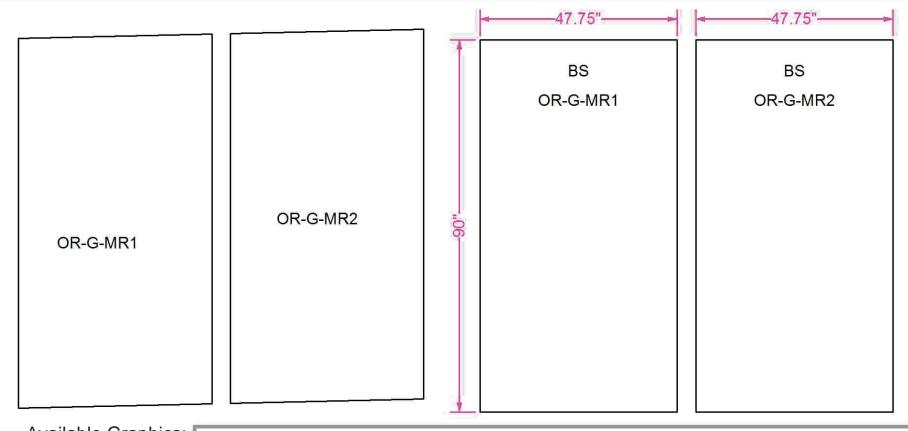




Graphic Specs & Art Guidelines: Mars, 10' x 10' Kit Size







Available Graphics:

Dye-Sublimation,
Inkjet or UV Graphics

Acceptable File Formats:

Illustrator CS3 or below Photoshop CS3 or below

Art time will be charged if files need to be fixed or altered to meet guidelines. When sending files please be sure to include all support art (fonts, linked images, etc.)

Font Specifications:

Fonts must be converted to outlines.

Bleeds:

All orbital truss graphics require specific bleeds. The sizes listed above represent the finished graphic size. Please keep all logos, type, and critical information at least 1" in from each edge of the finished graphic.

Dye Sublimation: 2" bleed around the perimeter.

Inkjet & UV: 1/2" bleed around the perimeter.

Color:

All files are printed as CMYK format. All critical Pantone colors need to be called out in the file or specified on the order as Coated or Uncoated swatches.

Resolution:

All raster files (either print files or linked files) must be at 100-120 pixels per inch at 100%.

Finishing Details:

When graphics are notched, a 7/8" square is cut in the appropriate location

FS: Graphics mounted to front of the truss system

BS: Graphics mounted to back of the truss system


Dye Sublimation graphics are attached to truss with velcro. Inkjet & UV panels are attached to truss with magnet.

IMPORTANT INFORMATION REGARDING GRAPHIC FILES: Each graphic has a specific code or number located on the graphic. The electronic print ready files provided must be named accordingly. Using this coding system will allow us to preflight and prepare your files for print more efficiently. **If you fail to provide your graphic files in this format, additional charges may be necessary to complete your printed materials.**

3D Rendering: Mars, 10' x 10' Kit Size







3D Rendering: Mars, 10' x 10' Kit Size



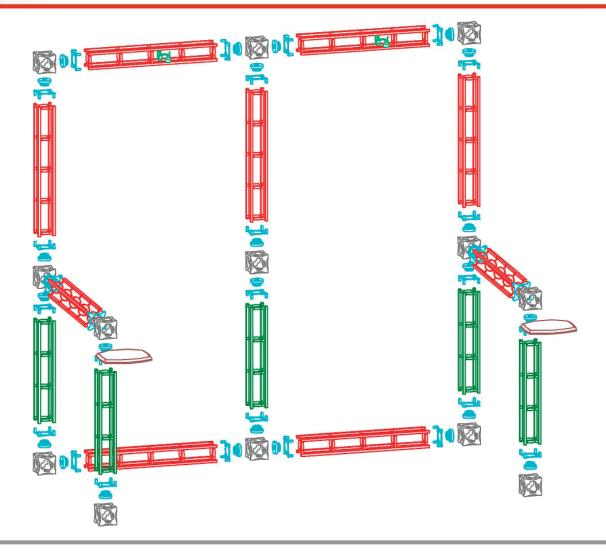




Color Coded Components: Mars, 10' x 10' Kit Size































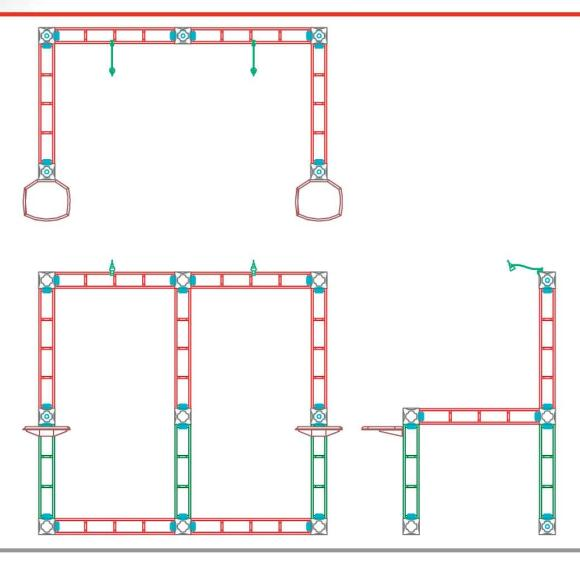




Color Coded Components: Mars, 10' x 10' Kit Size















46" LONG TRUSS SECTION



90 CURVED TRUSS SECTION













45 CURVED TRUSS SECTION

ADJUSTABLE TABLE TOP

UNIVERSAL CONNECTOR