









### PRODUCT DESCRIPTION

Use Qseg for social distancing solutions for work environments as office partitions and cubicles. Help keep safe physical distance between employees and customers with today's health and safety regulations. By strategically placing our lightweight and portable walls. Padded travel bags are included to keep your frames and graphics protected during transport and storage. With many wall sizes and connector accessories. Effortlessly creating numerous configurations that meet your needs. Connector options are either 2 way (90°) or 4 way (180°) Other graphic options are full custom printed dye sublimated graphics or TPU plastic for hygienic sneeze guards and partitions.

DISPLAY DIMENSIONS | 118"W x 88.5"H x 10.25"D

GRAPHIC SIZE 121.5"W x 91"H

### **GRAPHIC MATERIAL**

Dye Sub Stretch Fabric

### **GRAPHIC FINISHING**

Silicone beading sewn onto edge of graphic

#### **DISPLAY CONSTRUCTION**

Aluminum extrusion frame with plastic components

### SHIPPING WEIGHTS & DIMENSIONS

Shipping Weight | 34 lbs (frame only) 40 lbs (frame & graphic)

Shipping Dimensions 47.25" W x 10.25" H x 10.25" D

### **GRAPHIC TURN AROUND TIME**

2 business days after proof approval (up to 6 sets)

AVAILABILITY | PFC





TRAVEL BAG CLOSED



TRAVEL BAG OPEN



STRAIGHT CONNECTOR



SILICONE EDGE **GRAPHIC INSTALLATION** 



SINGLE FOOT CONNECTION

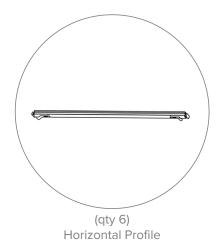


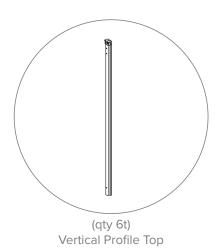
**VERTICAL PROFILE** CONNECTION

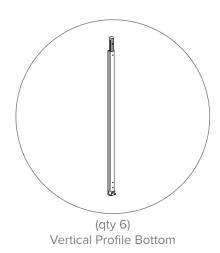


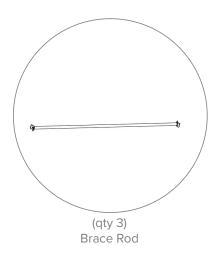


## PARTS LIST

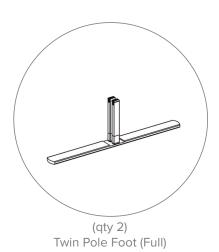


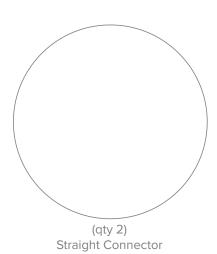






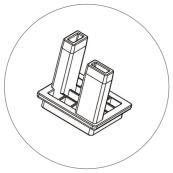









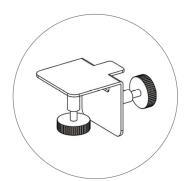
### **AVAILABLE ACCESSORIES**



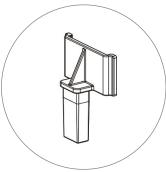
QSEG-LCON Qseg L connector (pair)




QSEG-SCON QSEG Straight Connector




QSEG-BC QSEG Bridge Connector




QSEG-LHCON QSEG Low-High Connector



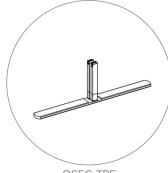
QSEG-TCON QSEG T Connector



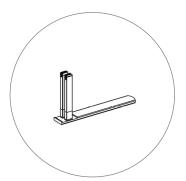
QSEG-CC QSEG Cross Connector



QSEG-FP QSEG Foot Pad



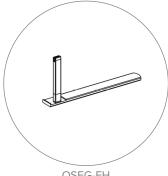
QSEG-TPF
QSEG Twin Pole Foot (Full)



QSEG-TPFH
QSEG Twin Pole Foot (Half)



QSEG-FF QSEG Foot (Full)



QSEG-FH QSEG Foot (Half)

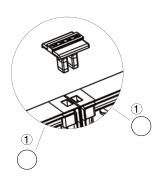


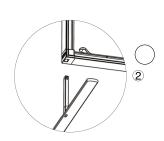
LACAJA La Caja Hardcase

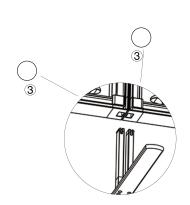
# SET UP INSTRUCTIONS

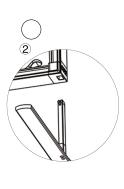
## **SET UP INSTRUCTIONS**

3 FRAME CONNECTION (QSEG 9.8 X 7.4FT)









### **TEMPLATE**

PLEASE DELETE ALL TEMPLATE ELEMENTS BEFORE UPLOADING

**QSEG 9.8 x 7.4ft** 

GRAPHIC DIMENSIONS: 41.5"W x 91" H YELLOW SAFE AREA: 33.5"W x 83" H

UPLOAD AT 100% SCALE DOCUMENT SIZE 41.5" x 91"

USE TEMPLATE 3 TIMES FOR EACH SIDE
USE SAME TEMPLATE FOR FRONT AND BACK
ANY CONTINUOUS ARTWORK TO MATCH UP OR LINE UP
WITH ANOTHER PRINT MAY NOT LINE UP PERFECTLY

KEEP ALL IMPORTANT GRAPHICS SUCH AS: LOGOS, TEXT, CONTACT INFO, ETC. IN THE YELLOW SAFE ZONE

ARTWORK IN THE BLUE AREA WILL PRINT BUT IS IN RISK
OF BEING CLOSE TO THE EDGE OR TRIMMED OFF

**Graphic Specifications:** 

- Create to template specs
  - 125 DPI resolution
    - CMYK color
  - No template lines
- Embed/link all images
- Create to outline all fonts

**Acceptable file formats:** 

- Photoshop (.psd, . psb)
  - Illustrator (.ai, .eps)
    - Flattened .tiff
  - Press quality .pdf

Ver-0622.20