

PRODUCT DESCRIPTION

The Cabo aluminum extrusion profile system is an elegant and versatile solution for all of your display needs. Featuring a sleek silver anodized finish, the Cabo is the perfect solution for tradeshow booths, retail environments, pop up shops, or any place aluminum framing is needed. The profiles are available in standard 40mm and 80mm profile widths and in different shapes allowing you to turn your display vision into reality. Promote your company, new products, etc with custom dye sublimated fabric graphics. 12mm x 3mm silicone beading (SEG) is sewn around the perimeter of each fabric panel for easy installation and removal of your graphics. Choose from one of our pre designed configurations or contact us for a quote on something totally custom.

DISPLAY DIMENSIONS 354"W x 172.2"H x 230.7"D

GRAPHIC SIZE See Template Page

GRAPHIC MATERIAL

Dye-Sublimated Black and White Fabric. Fabric graphic material with an integrated blockout. Backside of the graphics are black.

GRAPHIC FINISHING

12mm x 3mm silicone beading is sewn around the perimeter of the fabric graphic. Silicone beading is hidden from view once installed.

DISPLAY CONSTRUCTION

Extruded aluminum profile frame with aluminum and steel components

SHIPPING WEIGHTS & DIMENSIONS

 Shipping Weight
 1440 lbs (frame only) - LTL ONLY

 (Includes Shipping Crate)
 1490 lbs (frame & graphic) - LTL ONLY

Shipping Crate Dimensions | 102"L x 49.5"W x 44.5"H

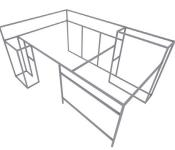
GRAPHIC TURN AROUND TIME

5 business days after proof approval

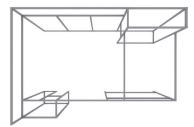
AVAILABILITY PFC



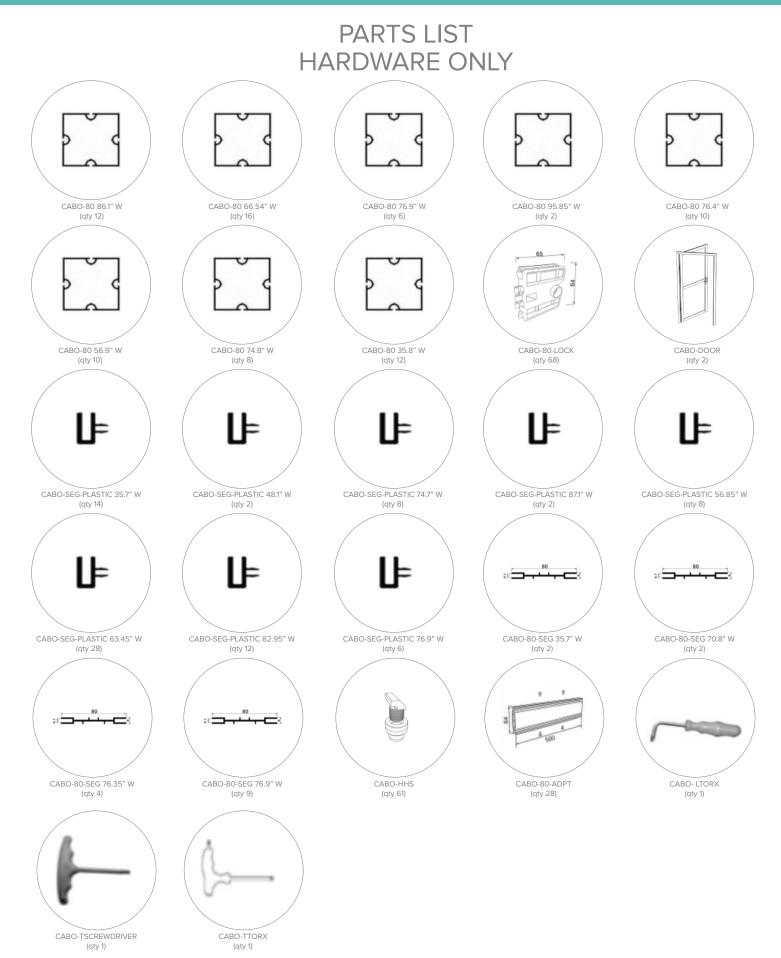






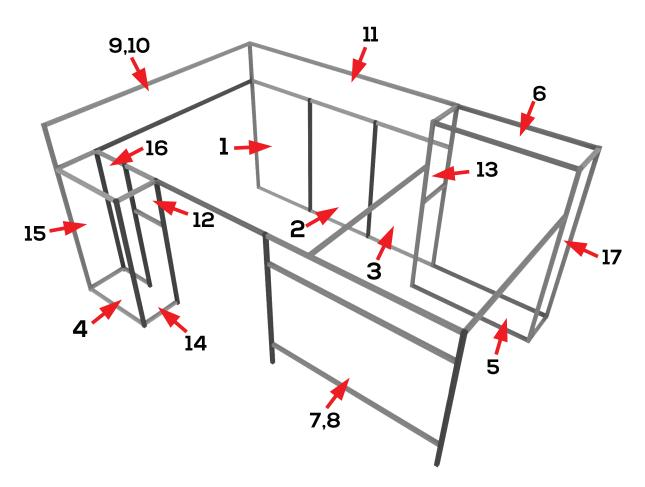








Template Guide

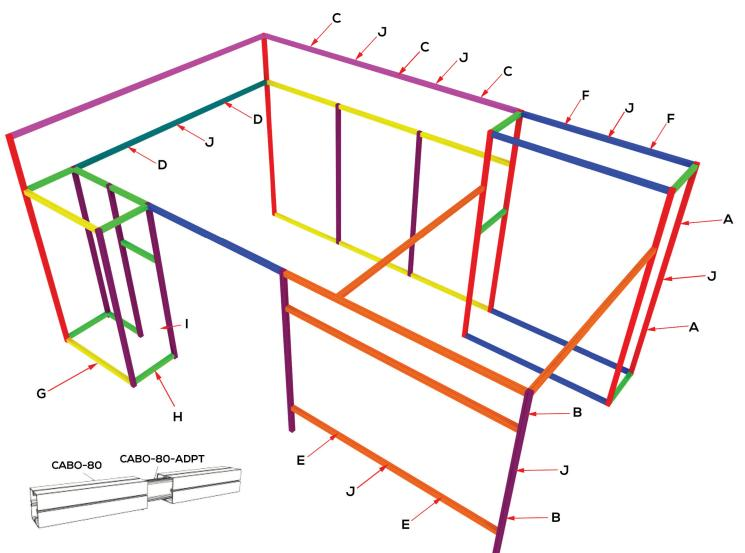


PANEL	DIMS	NOTES	
1	74.8" W x 127" H	Inside Print	
2	74.8" W x 127" H	Inside Print	
3	74.8" W x 127" H	Inside Print	
4	74.8" W x 127" H	Outside Print	
5	113.8" W x 166" H	Outside Print	
6	113.8" W x 166" H	Outside Print Backside	
7	152.8" W x 80.32" H	Outside Print	
8	152.8" W x 80.32" H	Inside Print	
9	230.7" W x 35.8" H	Outside Print	
10	230.7" W x 35.8" H	Inside Print	
11	230.7" W x 35.8" H	Inside Print	
12	35.8" W x 48.2" H	Outside Print	
13	35.8" W x 86.8" H	Outside Print	
14	35.8" W x 127" H	Outside Print	
15	35.8" W x 127" H	Outside Print	
16	35.8" W x 127" H	Outside Print	
17	35.8" W x 166" H	Outside Print	

CABO F RESORT EXTRUSIONS



Frame Assembly

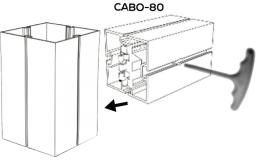


CABO-80-ADPT Conection

1. Insert CABO-80-ADPT into one CABO-80 profile 2. Slide opposing CABO-80 profile onto CABO-80-ADPT

3. Tighten screws on CABO-80-ADPT to secure profiles in place

REF	SKU	QTY	LENGTH IN
А	CABO-80	12	86.1"
В	CABO-80	16	66.65"
С	CABO-80	6	76.9"
D	CABO-80	2	95.85"
E	CABO-80	10	76.4"
F	CABO-80	10	56.9"
G	CABO-80	8	74.8"
н	CABO-80	12	35.8"
I	CABO-DOOR	2	n/a
J	CABO-80-ADPT	28	n/a



CABO-80

CABO 80 Profile Connection

1. Line up lock with system groove on vertical profile

Insert teeth of lock into groove
 Use torx tool to tighten lock (turn clockwise to tighten)

CABO F RESORT EXTRUSIONS PRODUCT CODE: CABO-F



SEG Attachments

